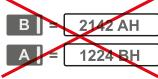
TOLL ROAD NETWORK

| Road | Road sections, km | | Length of tolled section, km |
|--|-------------------|-----|------------------------------|
| M-1/E 30 Brest (Kozlovichi) – Minsk – Border with Russian Federation (Redki) | - | 609 | 609 |
| M-2 Minsk – National airport Minsk | 15 | 42 | 27 |
| M-3 Minsk – Vitsebsk | 9 | 41 | 32 |
| M-4 Minsk – Mogilev | 16 | 192 | 176 |
| M-5/E 271 Minsk – Gomel | 21 | 130 | 109 |
| M-6/E 28 Minsk – Grodno – Border with Republic of Poland (Bruzgi) | 12 | 57 | 45 |
| M-6/E 28 Minsk – Grodno – Border with Republic of Poland (Bruzgi) / Shuchin – Grodno | 214 | 287 | 73 |
| M-7/E 28 Minsk – Oshmyany – Border with Lithuania (Kamenny Log) | 57 | 148 | 91 |
| P-1 Minsk – Dzerzhinsk | 8 | 35 | 27 |

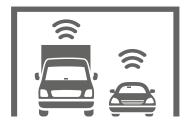
ATTENTION!

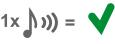
It is obligatory to TAKE THE OBU ALONG TO A **CUSTOMER SERVICE POINT** to top-up the OBU account!

One on-board unit is assigned to ONE LICENSE PLATE **NUMBER ONLY!**



PLEASE PAY ATTENTION TO SOUND SIGNALS OF YOUR ON-BOARD UNIT! If there is more than one signal do not take the toll road, contact call center infoline and go to customer service point immediately!






2x \(\) \(\) = \(\) \(\) \(\) = \(\)

0x / y) = X



ELECTRONIC TOLL COLLECTION SYSTEM: HOW TO USE **AND PAY TOLL**



TOLL ROADS:

M-1/E 30, M-2, M-3, M-4, M-5/E 271, M-6/E 28, M-7/E 28, P1

BelToII – is an electronic toll collection system which has been operating in Belarus since 1 July 2013. It allows road users to pay toll without stopping at toll plazas.

www.beltoll.by

Call Center Infoline: +375 172 798 798

The use of BelToll system is mandatory for the drivers of:



MOTOR VEHICLES ≤ 3.5 t REGISTERED OUTSIDE OF THE CUSTOMS UNION.







ALL VEHICLES > 3.5 t.

TARIFFS FOR THE USE OF TOLL ROADS*



≤ 3.5 t - 0,04 €/km







> 3.5 t, 2 axles - 0.09 €/km





> 3.5 t, 3 axles - 0,115 €/km



> 3.5 t, 4 axles and more – 0,145 €/km

ON-BOARD UNIT

- 1. **Get the OBU** (requires a deposit of 20 € for a vehicle ≤ 3.5 t / 50 € for a vehicle > 3.5 t).
- 2. Top-up the on-board unit.
- 3. Set the correct number of axles including securely fastened.







4. Mount the OBU properly on the windscreen.













POST-PAY USER CONTRACT







Only for vehicles with maximum laden weight of over 3.5 t

Registration only via fleet card issuers: Belorusneft, Berlio, E100, euroShell, Eurowag, PEK "Belavtostrada".

Benefits:

- · One contract for all vehicles in your fleet.
- No need to stop at Customer Service Points to top-up the OBU account
- Payment for the OBU deposit and toll will be undertaken via the fleet card.

PRE-PAY USER CONTRACT









For all vehicle classes.

Registration at Customer Service Points

- 1 VISIT ANY CUSTOMER SERVICE POINT WITH THE FOLLOWING DOCUMENTS:
 - Registration certificate of a legal entity or an individual entrepreneur (original or copy) (not necessary for private persons).
 - ID of a person responsible for the registration.
 - · Power of attorney to sign the agreement.
 - · Vehicle registration document (original or copy).
 - Emission Class Certificate (original or copy, upon availability; if not included in the vehicle registration documents).
- PAY THE DEPOSIT AND TOP-UP THE ACCOUNT MINIMUM FOR 25 €! ONLY IN BYR!









3 IS YOUR WINDSCREEN METALLIZED OR SOLAR REFLECT? PLEASE ASK YOUR CAR MANUFACTURER ABOUT THE ON-BOARD UNIT MOUNTING LOCATION.



4 CHECK YOUR DATA IN THE USER CONTRACT.

^{*}Approved by the Ministry of Transport and Communications of Belarus.